
1R5GU41

ULTRAFAST EFFICIENT GLASS PASSIVATED RECTIFIER

VOLTAGE: 400V CURRENT: 1.5A



FEATURE

Low power loss Ultra-fast recovery time for high efficiency High temperature soldering guaranteed 250 °C/10sec/0.375″ lead length at 5 lbs tension

MECHANICAL DATA

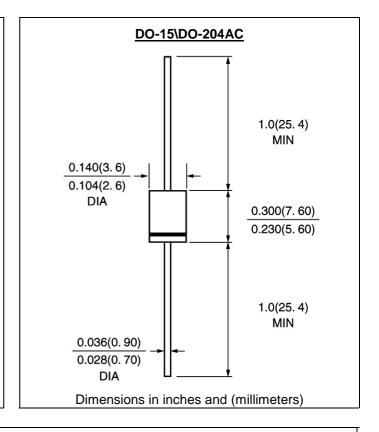
Terminal: Plated axial leads solderable per MIL-STD 202E, method 208C

Case: Molded with UL-94 Class V-0 recognized Flame

Retardant Epoxy

Polarity: color band denotes cathode

Mounting position: any



MAXIMUM RATINGS AND ELECTRICAL CHARACTERISTICS

(single-phase, half -wave, 60HZ, resistive or inductive load rating at 25°C, unless otherwise stated)

	SYMBOL	1R5GU41	units
Maximum Recurrent Peak Reverse Voltage	Vrrm	400	V
Maximum RMS Voltage	Vrms	280	V
Maximum DC blocking Voltage	Vdc	400	V
Maximum Average Forward Rectified Currer 10mmlead length at Ta =35°C	nt If(av)	1.5	А
Peak Forward Surge Current 8.3ms single half sine-wave superimposed on rated load	Ifsm	60	А
Maximum Forward Voltage at Forward current 1.5, Peak	A Vf	1.2	V
Maximum DC Reverse Current Ta =25°C at rated DC blocking voltage Ta =125°C	l If	5.0 100.0	μА
Maximum Reverse Recovery Time (Note 1) Trr	60	nS
Typical Thermal Resistance (Note 2	Rth(ja)	60.0	°C/ V
Storage and Operating Junction Temperature	Tstg,Tj	-50 to +150	°C

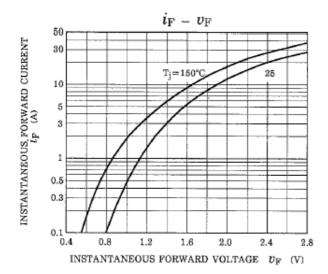
Note:

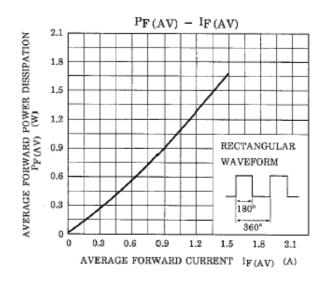
Thermal Resistance from Junction to Ambient at 3/8"lead length, P.C. Board Mounted

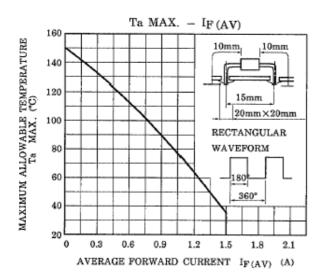
Rev.A1 www.gulfsemi.com

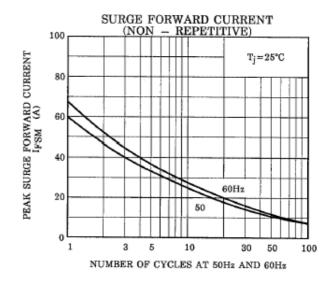
^{1.} Reverse Recovery Condition If =0.5A, Ir =1.0A, Irr =0.25A

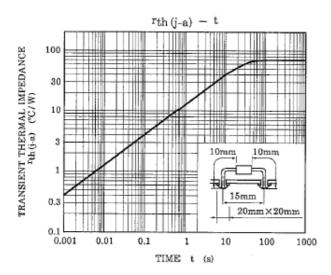
RATINGS AND CHARACTERISTIC CURVES 1R5GU41











Rev.A1 www.gulfsemi.com